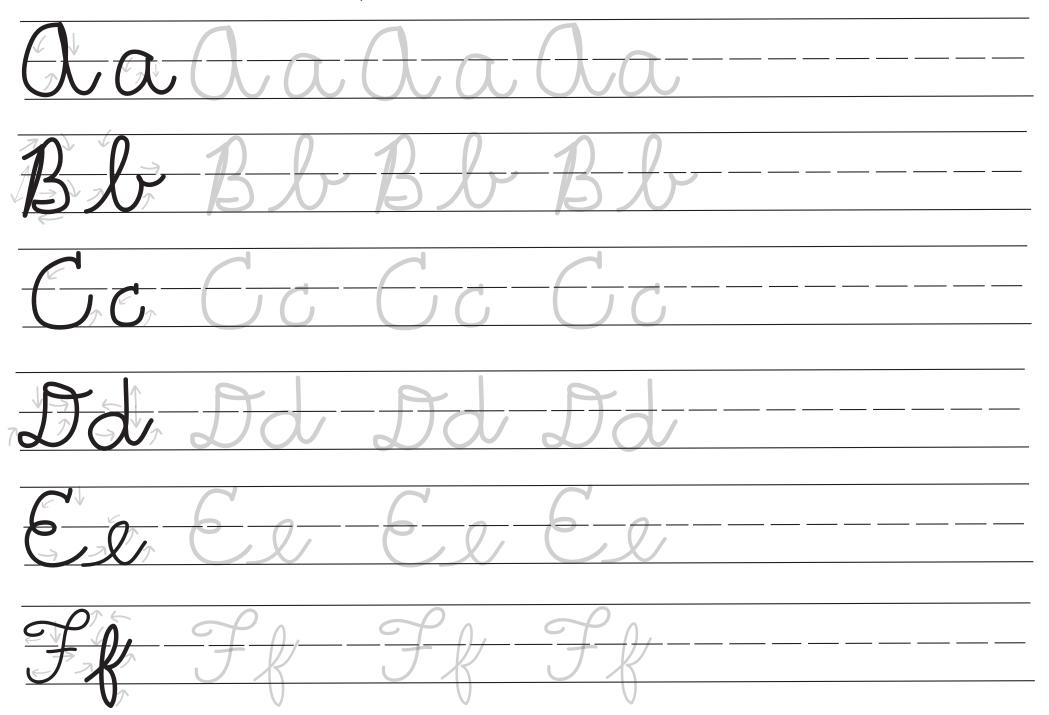

Instructions: Letters A-E are on the cursive sheet below. With a pencil, trace the letters on these lines. Then, see if you can write the letter without tracing! The arrows will show you what direction you should be tracing. When you are finished with this sheet, move on to the next letters of the alphabet.



Instructions: Letters G-L are on the cursive sheet below. With a pencil, trace the letters on these lines. Then, see if you can write the letter without tracing! The arrows will show you what direction you should be tracing. When you are finished with this sheet, move on to the next letters of the alphabet.






Instructions: Letters M-R are on the cursive sheet below. With a pencil, trace the letters on these lines. Then, see if you can write the letter without tracing! The arrows will show you what direction you should be tracing. When you are finished with this sheet, move on to the next letters of the alphabet.

MM MMM ———————————————————————————————
90 90 90
242424
Richer Rose

Instructions: Letters S-X are on the cursive sheet below. With a pencil, trace the letters on these lines. Then, see if you can write the letter without tracing! The arrows will show you what direction you should be tracing. When you are finished with this sheet, move on to the next letters of the alphabet.





Instructions: Letters Y and Z are on the cursive sheet below. With a pencil, trace the letters on these lines. Then, see if you can write the letter without tracing. The arrows will show you what direction you should be tracing! When you are finished, move onto "cat" and "you." The last spaces are up to you to choose what word or letter you would like to practice.



would like to practice.
Thy thy thy thy
23233333333333333333333333333333333333
Cat dat dat
Aun Run

PHILOSOPHICAL LIBRARY SOCIETY & MUSEUM

## **Cursive Letters**

Oa Bb Cc Dd Ee Ff Gg

Wholi Jj Kk Ll Mm

Hh Ii Jj Kk Ll Mm

No Oo Pp 2q Ru Ls No Oo Pp Qq Rr Ss

It Um Vv Wm Xx Yy Zz

Tt Um Vv Ww Xx Yy Zz

Now that you are getting familiar with cursive, try transcribing the letter fragment to your right. adding that bore to the collection, we should then be able to fix the stature of the animal vithout going into conjecture & calculation as we should propose a whole limb from the launch bone to the claw inclusive. Therever you announce to me that